
Week of 28th September 2020

Home learning

Reread the story 'The Magic Bed', discuss the story with your child. Can your child think of a different magical item? This could be magic car, magic bus and magic carpet etc. Get them to draw a picture of the magical item and to write some words to describe it.

Practise writing the letters s, a, t and p.


Trace over these letters and then try writing your own.





Can you match the pictures to the letter they begin with?

Draw a line between the pictures and matching letters.

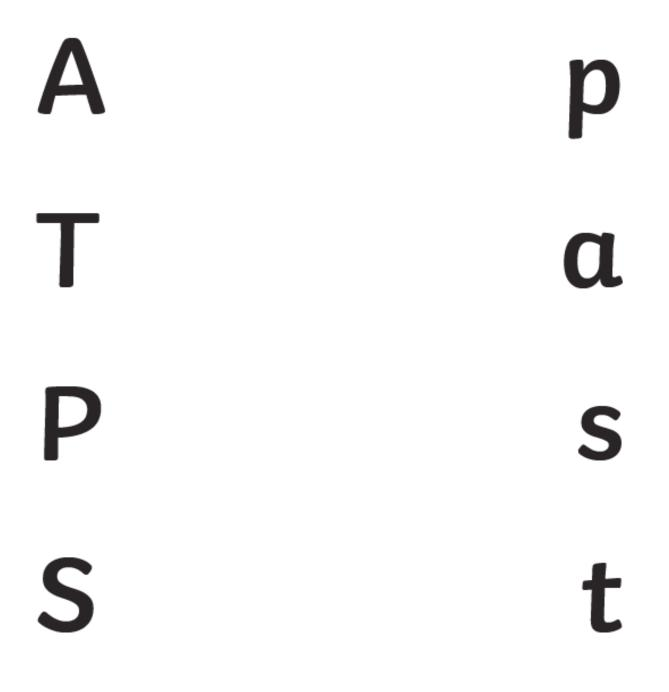




visit twinkl.com

Can you match the letter to its capital letter?

Draw a line between the pairs of letters.





Maths:

Exploring the number 4.

Use objects at home to count to the number four. Can they practise the how to form the number 4?

All about the Number...



Roll a dice until you throw a number 4. Draw the dotty dice pattern. Find 4 objects in the classroom. What did you find? Draw it here.

Which sweet jar has 4 sweets? Circle the correct jar.

